









Picture credits: left: Belish-stock.adobe.com; top right: David Fuentes-stock.adobe.com; bottom right: H_Ko - stock.adobe.com



Trend Study Chemical Recycling

Technologies - Market Factors - Plants & Projects

2nd Edition, April 2023

ecoprog GmbH

Trend Study Chemical Recycling

For the second edition of this Trend Study, ecoprog has tracked close to 180 chemical recycling plants and projects around the world. Market information that spans over a period of 8 years has been analysed to gain insights about this technology.

Chemical recycling involves splitting of polymer chains into their monomers and using them for respective applications. It is often projected to promote circularity for plastic waste that cannot be treated through traditional recycling methods. Furthermore, material recycling, which is often affiliated with downcycling, is alleged to be prevented by chemical recycling.

However, the current standards for traditional recycling set higher barriers for the establishment of chemical recycling. With many uncertainties, including its associated CO₂ footprint and classification, the future of chemical recycling is also being questioned by specific organisations.

The Trend Study Chemical Recycling includes on more than 130 pages:

- A description of the technologies and implementation of chemical recycling as well as an outlook on their strengths and weaknesses in comparison to the traditional methods.
- An analysis of key factors and trends in the global plastic production and recycling market with regard to chemical recycling.
- An account of nearly 180 chemical recycling plants and projects worldwide, including descriptions of capacities, inputs and technologies (as far as known).
- An outlook in terms of their market regions and an analysis of the key competitors in this market.
- A **monthly update** for the first 12 months in the form of short news on chemical recycling and an MS Excel file for plants and projects (abbreviated version).

The study is <u>available</u> starting at a price of 1.800.– EUR*. Customers of our <u>waste & bio Infrastructure</u> <u>Monitor</u> will receive a discount of 600.– EUR (1,200.– EUR discount in case of a company version). Please see the end of this extract for detailed price and product information.

Contact:

Johannes Eich ecoprog GmbH Phone +49 221 788 03 88-17 j.eich@ecoprog.com

*plus VAT, if applicable

Contents

Ρ	reface			7
M	anage	mer	nt Summary	8
	Geog	raph	ical breakdown	8
	Inform	natio	n on plants and projects	9
	Indust	tries	involved in chemical recycling	10
1	Bas	sics a	and Definition	11
	Plasti	cs		11
2	Tec	hno	logy	14
	2.1 Sorting		rting	14
	2.2	Exc	cursus: Common (Material) Recycling	15
	2.3		emical Recycling	
	2.3.	.1	Combustion	19
	2.3.	.2	Pyrolysis	20
	2.3.3		Gasification	22
	2.3.4		Liquefaction (Solvolysis & Depolymerisation)	23
	2.4	Co	mparison	24
	Sur	nma	ry	25
3	Maı	rket	Factors	27
	3.1	Pla	stic market	27
	3.1.	.1	Global plastic production	27
	3.1.2		Processing of plastics	29
	3.1.3		Consumption	30
	3.1.4		Waste & Recycling	
	3.1.	.5	Price development of recyclates	32
	3.2	Re	cycling of plastics	35
	3.2.	.1	Global waste business development	35
	3.2.2		Recycling targets	
	3.2.3		Separate waste collection	
	3.2.		Producer responsibility schemes	
	3.2.	.5	Other drivers	43
	3.3	Ch	emical vs Material recycling	45

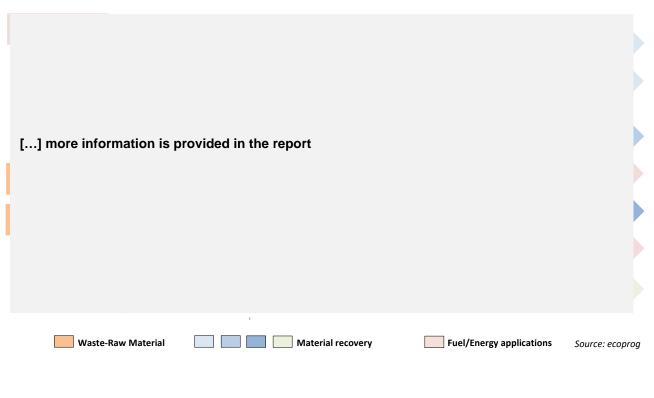
	3.3	3.1	Raw material and downcycling	46	
	3.3	3.2	Competition in regard to waste amounts	47	
	3.3.3 3.3.4		Energy requirements and emissions	47	
			Mass balance approach	48	
	3.3	3.5	Perception and Legal status	50	
4	Pla	ants		52	
5	Pro	ojects		55	
6	Co	mpeti	tion	59	
	6.1	Rela	ated Industries	59	
	6.2	Assessment of companies			
	6.3	List of companies			
7	Ou	ıtlook.		67	
8	Ма	arket F	Regions	69	
	8.1	Afric	ca & Middle East	70	
	8.2	2 Asia		63	
	8.3	Australia and Pacific			
	8.4	Europe			
8.5		North America & the Caribbean		117	
	8.6	Sou	th & Central America	133	
M	· · · · · · · · · · · · · · · · · · ·	137			
Α	bbrevi	iations	S	138	

2.3 Chemical Recycling

Chemical recycling processes, unlike mechanical recycling processes, split up polymer chains in plastics. The objective is to produce petrochemical basic materials that can be used to produce new plastics or for other purposes. This material, in a best case, shall be of the same quality than naphta that is produced from crude oil. If successful chemical recycling would therefore enable the production of new, high-quality plastics from recycling materials.

Basically, chemical recycling, too, requires segregated waste collection and pre-sorting of plastic waste. In some visions however, chemical recycling also aims to remove pollutants not before, but *within* the chemical recycling process. If successful, this might enable chemical recycling to use waste streams that are not suitable for material recycling.

Figure 1: Overview of Chemical Recycling





3.3 Chemical vs Material recycling

For ______ of plastic waste and the higher demand for recycling – the assessment is clear. _____ the chemical recycling market. Although, how strong and how soon it would occur remains open, nevertheless, the growth impact is certain.

Compared to a technology already quite established in the waste market, like mechanical recycling, chemical recycling is a fairly new technology and poses many open questions. Therefore, its prospects seem rather indescribable, especially as current standards set by mechanical processes create higher barriers for the establishment of chemical recycling.

Power, heat and chemical applications Raw materials **Plastic** Fossil fuels Plastic waste Consumption (virgin plastics) manufacturing Pellets recycling Waste that cannot be mechanically recycled Chemical recycling

Figure 2: Mechanical and chemical recycling process cycle

Source: ecoprog

More than chemical recycling as a competitor to traditional material recycling, there is potential for both methods to work together in practice. Ultimately, the goal of the combined application should enable the use of waste streams, ecologically as well as

Main aspects of this discussion will be highlighted subsequently.



8.5 North America & the Caribbean

XXX	Municipal waste [1,000 t/a]	411.1	Inhabitants [million]
XXX	Current MSW recycling rate [%]	14-16%	Plastic waste composition [%]
XXX	Number of projects	XXX	Number of plants

Overview

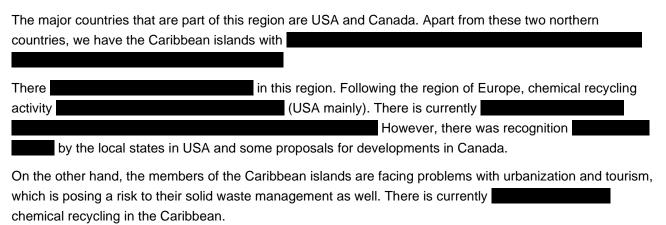
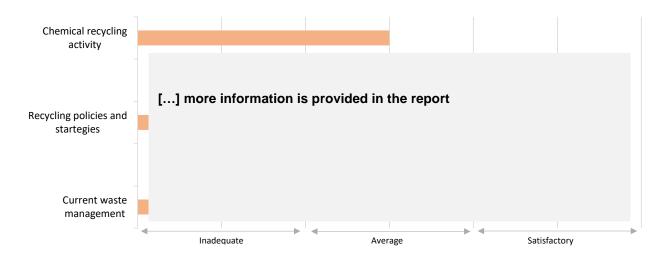


Figure 3: General findings with respect to chemical recycling in North America



Source: ecoprog

Plastic facts

North America is one of the highest producers of plastic waste, next to Asia. Also, the major reason for the high plastic production can be related to the presence of industries. (...)



Plants

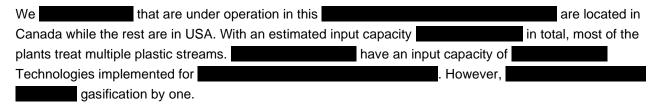


Figure 4: Country wise split up of active plants in North America and the Caribbean

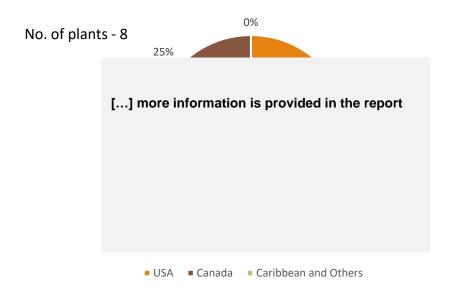




Figure 5: Plants in North America based upon their technologies




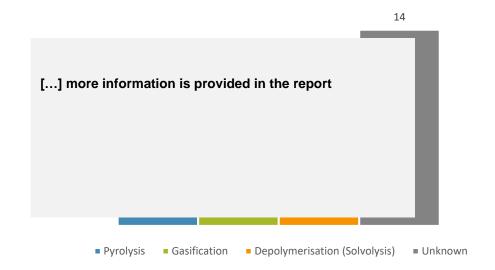
Figure 6: Chemical recycling plants in North America

#	Plant name	Country	Operators/Partners	Start	Capacity (tpy)	Technology	Scale
1.	Anjou Montreal	Canada	Polystyvert	2018	600	Unknown	Pilot plant
2.	Edmonton, Alberta	Canada	Enerkem	2016	n/a	Unknown	Commercial
3.	Akron Ohio	USA	Alterra Energy	n/a	21900	Pyrolysis	Commercial
4.	Baytown Texas	USA	ExxonMobil	2022	36288	Pyrolysis	Uncertain
[]							





Figure 7: Technologies of the identified projects in North America






Figure 8: Projects for chemical recycling in North America

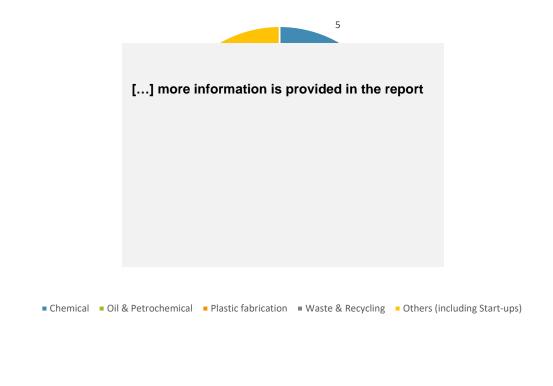
#	Project	Country	Operators/Partners	Start	Capacity (tpy)	Technology	Status
1.	Edmonton, Alberta	Canada	Enerkem & Nova Chemicals	n/a	230000	Gasification	planned
2.	Ashley Indiana	USA	SK Global chemical & Brightmark	2021	100000	Pyrolysis	planned
3.	Augusta	USA	PureCycle Technologies	n/a	n/a	Unknown	discussed
[]							

Competition

Most of the highly funded and large-capacity projects that we tracked for this study are from this region. This can be regarded to the big players involved in most of the projects. Also, to the not so strict waste regulations existing for recycling in this region. There currently, is no appropriate way to evaluate the outputs of chemical recycling, either to be considered as 'incineration' or 'recycling' remains open to the owners of the facilities.



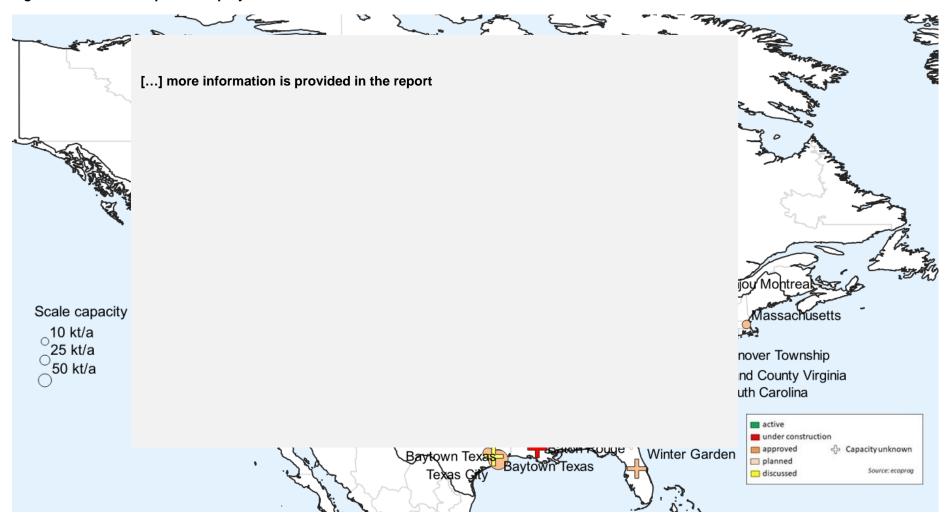
Figure 9: North America & the Caribbean, operators and partners by industry



(...



Figure 10:Overview of plant and projects in North America & the Caribbean



Extract Not for reproduction.

Annex

Plants

Anjou Montreal

Operators / Partners: Polystyvert

Status: active Country: Canada

Capacity: 600

Technology: Unknown Start of Operation: 2018 Scale: Pilot plant

Remarks: The facility is expected to recycle 600 tpy of polystyrene. The Canadian company claims to recycle polystyrene using a patent-pending dissolution and separation process. This, it asserts, produces a better quality of PS recyclate. As part of the conversion, the polymer is dissolved in a natural essential oil, then separated from the oil and conditioned. The company is also planning to build a larger polystyrene recycling plant in Montreal.

Edmonton, Alberta

Operators / Partners: Enerkem

Status: active Country: Canada

Capacity: n/a

Technology: Unknown Start of Operation: 2016 Scale: Commercial

Remarks: The Enerkem operated facility in Edmonton, Alberta, is a waste-to-biofuels producer. Jointly owned by Enerkem and the City of Edmonton, it uses gasification technology to treat waste to provide bio methanol and cellulosic ethanol. With an agreement with the local authorities the facility would treat 100,000 tpy of waste. The plant is now responsible for diverting about 30% of Edmonton's waste. The syngas produced from the waste is purified and refined until it is to the point where it can either be turned into biofuels or into high-grade syngas that can later be made into chemicals like ammonia. Meanwhile, the company tries to set up similar facilities in Europe, amongst others in cooperation with Shell, Air Liquide, the Port of Rotterdam and Suez.



Price and product information

You can order the market report here:

https://www.ecoprog.com/publikationen/energiewirtschaft/chemisches-recycling/order-chemisches-recycling.htm

Price models:

Single-user version: 1,800.— EUR*

Company version: 3,600.– EUR*

• Corporate version: Price on request

Product information:

<u>Single-user copy</u>: personal copy (personalized and password-protected PDF file, sent via email)

Company version: company-wide copy (legal entity), PDF file, sent via email

Corporate version: Copies for different, but legally connected companies (e.g. sister companies,

investments abroad). The price depends on the number of companies and

persons.

Add-on:

All the versions include a **monthly update** of chemical recycling announcements in the form of short news and an Excel file for plants and projects for the first 12 months.

Subscribers of ecoprog's waste & bio Infrastructure Monitor (Info | Order) will receive a discount starting from 600.— EUR.

Options: Additionally, you can order all detailed information on plants and

projects in MS Excel: 1,800.- EUR*

Additionally, you can order a printed copy: 150.- EUR*

Find all our prices at a glance, including all discounts here.

ecoprog GmbH ● Krefelder Str. 18 ● 50670 Cologne ● Germany +49 221 788 03 88 0 ● District Court Cologne, # HRB 56660 ● VAT ID: DE814576618 ● www.ecoprog.com

^{* (}plus VAT, if applicable)